PMEX UPDATE





The scrip is trading below its 50 DMA. The RSI resides at 40.

建 基	GOLD	RISK	SELL					
106 869,9 FAEGOLD			Entry	Stoploss	Take Profit			
****	1,993.90	0.02%	2004 - 1999	2,011.7	1985 - 1972			

The scrip is trading above its 200 DMA. The RSI resides at 63.

DREGIT	PLATINUM RISK		SELL			
PLATINUM			Entry	Stoploss	Take Profit	
001000	934.7	0.29%	938.94 - 935.54	941.08	928.46 - 920.22	

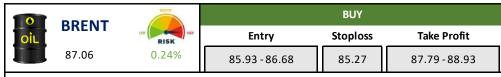
The scrip is trading above its 200MA (4-hourly). The RSI resides at 57.

	COPPER	LEW RISK	BUY				
			Entry	Stoploss	Take Profit		
	3.70	0.25%	3.6753 - 3.683	3.65	3.7051 - 3.7157		

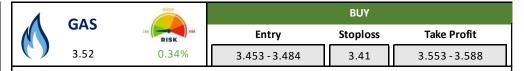
The scrip is trading below its 200 DMA. The RSI resides at 57.

	DOW	RISK	BUY				
			Entry	Stoploss	Take Profit		
	33,959		33835 - 33909	33,694	34079 - 34250		


The index is trading below its 50 DMA. The RSI resides at 55.



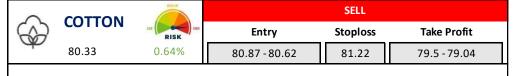
The scrip is trading below its 50 MA (4-hourly). The RSI resides at 42.



The scrip is trading above its 50 DMA. The RSI resides at 66.



The scrip is trading below its 200 DMA. The RSI resides at 49.



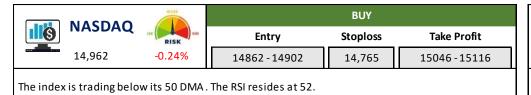
The scrip is trading below its 50DMA. The RSI resides at 36.



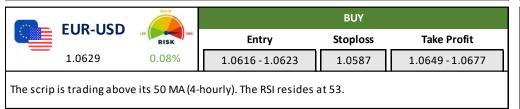
The index is trading above its 200 DMA. The RSI resides at 53.


PMEX UPDATE











The scrip is trading above its 50 MA (4-hourly). The RSI resides at 49.

Maior Headlines

Oil prices steady after wild swings, but set for second week of Dow futures trade steady, Apple slips 2.9% after earnings losses

Oil prices steadied in Asian trade on Friday after a weakened dollar and easing concerns over the Israel-Hamas war spurred wild swings over the prior sessions, although they were still set some strength this week after the Federal Reserve stood pat on interest rates and offered somewhat dovish signals see more...

Gold prices rise on bets of no more Fed rate hikes, but gains USD/JPY consolidates in a range below mid-150.00s, looks to US limited

Gold prices rose on Thursday, encouraged by a weaker dollar The USD/JPY pair struggles to build on the overnight modest and Treasury yields after the Federal Reserve struck a less hawkish tone than expected, although gains in the yellow metal were limited by increased risk appetite. see more...

US stock futures were trading lower during Thursday's evening deals, after major benchmark averages finished the regular session higher, with market participants proving optimistic as to close lower for a second straight week. Crude prices saw Futures were flat while S&P 500 Futures fell 0.2% and Nasdaq (NASDAQ:AAPL) eased 2.9% after reporting Q4 EPS. see more...

NFP for fresh impetus

bounce from the 149.85-149.80 region and oscillates in a narrow trading band during the Asian session on Friday. Spot prices currently trade just below mid-150.00s, see more...

EUR/USD Price Analysis: Remains below 50-day SMA, bearish flag pattern in play ahead of NFP

The EUR/USD pair holds steady through the Asian session on Friday and for now, seems to have stalled the overnight yields eased. By 6:20 pm ET (10:20 pm GMT) Dow Jones pullback from the vicinity of the 1.0670-1.0675 hurdle, or the weekly high. Spot prices currently trade around the 1.0625-100 Futures dipped 0.4%. In extended deals, Apple 1.0630 region, nearly unchanged for the day, as traders keenly await the US NFP see more...

> GBP/USD remains on the defensive below 1.2200, looks to US NFP report for fresh impetus

The GBP/USD pair ticks lower during the Asian session on Friday and erodes a part of the previous day's positive move to the 1.2225 region, or a one-and-half-week high. Spot prices currently trade just below the 1.2200 see more...

^{*} The risk meter is the graphical representation of the probability of the success of the trading signal.

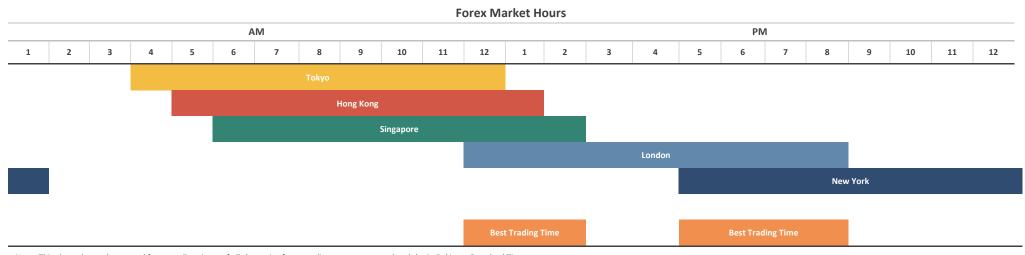
ECONOMIC CALENDAR



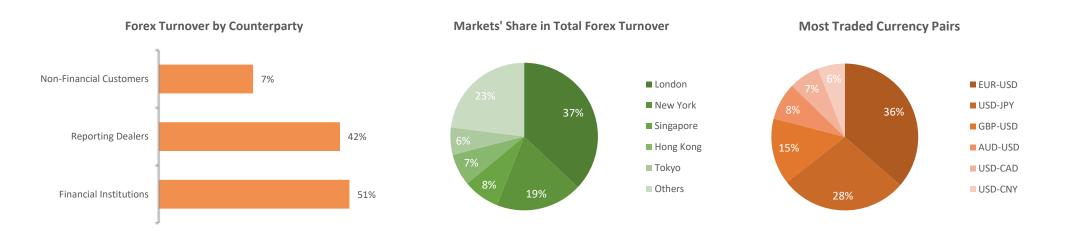
Event	Dates	Time	Currency	Importance	Actual	Forecast	Previous
CPI (YoY) (Oct)	31-Oct-23	3:00 PM	EUR	High Volatility	2.90%	3.20%	4.30%
CB Consumer Confidence (Oct)	31-Oct-23	7:00 PM	USD	High Volatility	102.6	100	103
ADP Nonfarm Employment Change (Oct)	1-Nov-23	5:15 PM	USD	High Volatility	113K	150K	89K
ISM Manufacturing PMI (Oct)	1-Nov-23	7:00 PM	USD	High Volatility	46.7	49	49
ISM Manufacturing Prices (Oct)	1-Nov-23	7:00 PM	USD	High Volatility	45.1	44.5	43.8
JOLTs Job Openings (Sep)	1-Nov-23	7:00 PM	USD	High Volatility	9.553	9.270M	9.610M
Crude Oil Inventories	1-Nov-23	7:30 PM	USD	High Volatility	0.774M	1.261M	1.371M
FOMC Statement	1-Nov-23	11:00 PM	USD	High Volatility			
Fed Interest Rate Decision	1-Nov-23	11:00 PM	USD	High Volatility	5.50%	5.50%	5.50%
FOMC Press Conference	1-Nov-23	11:30 PM	USD	High Volatility			
BoE Interest Rate Decision (Nov)	2-Nov-23	5:00 PM	GBP	High Volatility	5.25%	5.25%	5.25%
Initial Jobless Claims	2-Nov-23	5:30 PM	USD	High Volatility	217K	210K	210K
Average Hourly Earnings (MoM) (Oct)	3-Nov-23	5:30 PM	USD	High Volatility		0.30%	0.20%
Nonfarm Payrolls (Oct)	3-Nov-23	5:30 PM	USD	High Volatility		188K	336K
Unemployment Rate (Oct)	3-Nov-23	5:30 PM	USD	High Volatility		3.80%	3.80%
S&P Global Services PMI (Oct)	3-Nov-23	6:45 PM	USD	High Volatility		50.9	50.1
ISM Non-Manufacturing PMI (Oct)	3-Nov-23	7:00 PM	USD	High Volatility		53	53.6
ISM Non-Manufacturing Prices (Oct)	3-Nov-23	7:00 PM	USD	High Volatility			58.9

FOREX MARKETS' STATISTICS





Note: This chart shows the normal forex trading times of all the major forex trading centers across the globe in Pakistan Standard Time.



Sources: ACPL Research, Forexmarkethours, Dailyfx, Ig

DISCLAIMER

This report has been prepared by Abbasi and Company (Private) Limited and is provided for information purposes only. Abbasi and Company (Private) Limited (ACPL) is engaged in brokerage business of commodities futures in Pakistan and to provide the trading/ execution facility on Pakistan Mercantile Exchange (PMEX). There is risk of loss in trading in derivatives (futures). The author, directors and other employees of Abbasi and Company (Private) Limited and its affiliates cannot be held responsible for any loss in trading. Futures; futures on margin carries a high level of risk and may not be suitable for all investors. The high degree of leverage can work against the investor/ traders. Before deciding to invest in Commodity derivatives, you should carefully consider your investment objectives, level of experience, and risk appetite. The possibility exists that you could sustain a loss of some or all of your initial investment and therefore you should not invest money that you cannot afford to lose. You should be aware of all the risks associated with futures trading in commodities and other financial products. We take no responsibility for any loss made in investment on any instruments through us. In any event Abbasi and Company (Private) Limited, its affiliates, agents will not be liable to anyone for any loss made or action taken for investment/ trading. Abbasi and Company (Private) Limited, its affiliates, directors and employees cannot be held responsible for any loss in trading due to any problem in connectivity; failure of system; technical problem in the software or any other reason whatever.

All the reports/ recommendations/ trading calls/ opinions are advisory in nature and contains the opinions of the author, which are not to be construed as investment advices. The author, directors and other employees of Abbasi and Company (Private) Limited and its affiliates cannot be held responsible for the accuracy of the information presented herein or for the results of the positions taken based on the opinion

Derivatives trading involve substantial risk. The valuation of the underlying may fluctuate, and as a result, clients may lose their entire original investment. In no event should the content of this research report be construed as an express or an implied promise, guarantee or implication by, or from, Abbasi and Company (Private) Limited that you will profit or that losses can, or will be, limited in any manner whatsoever. Past results are no indication of future performance. The information provided in this report is intended solely for informative purposes and is obtained from sources believed to be reliable. Information is in no way guaranteed. No guarantee of any kind is implied or possible where projections of future conditions are attempted. Investments in securities market are subject to market risks, read all the related documents carefully before investing.

All rights reserved by Abbasi and Company (Private) Limited. This report or any portion hereof may not be reproduced, distributed, or published by any person for any purpose whatsoever. Nor can it be sent to a third party without prior consent of Abbasi and Company (Private) Limited. Action could be taken for unauthorized reproduction, distribution, or publication.

The research analyst, primarily involved in the preparation of this report, certifies that (1) the views expressed in this report accurately reflect his/her personal views about the subject commodity/index /currency pair and (2) no part of his/her compensation was, is or will be directly or indirectly related to the specific recommendations or views expressed in this report.

DISCLOSURE

Following exchange rates are used to convert investment and profit values:

- USD/PKR: 284.1
- JPY/PKR: 1.88

To arrive at our Target Price, Abbasi & Company (Private) Limited uses following methods:

- Technical Analysis
- Fundamental Analysis

Furthermore, profit and returns are inclusive of all expenses including PMEX Fee, ACPL Fee & Sales Tax

RESEARCH DISSEMINATION POLICY

Abbasi & Company (Private) Limited endeavors to make all reasonable efforts to disseminate research to all eligible clients in a timely manner through either physical or electronic distribution such as email, fax mail etc. Nevertheless, all clients may not receive the material at the same time.

PREPARED BY

Haroon Abdul Razzaq Phone: (+92) 42 38302028 Ext: 116

Email: haroon@abbasiandcompany.com

RESEARCH DEPARTMENT

6 - Shadman, Lahore Phone: (+92) 42 38302028; Ext: 116, 117 Email: research@abbasiandcompany.com web: www.abbasiandcompany.com

HEAD OFFICE

6 - Shadman, Lahore Phone: (+92) 42 38302028 Email: support@abbasiandcompany.com web: www.abbasiandcompany.com